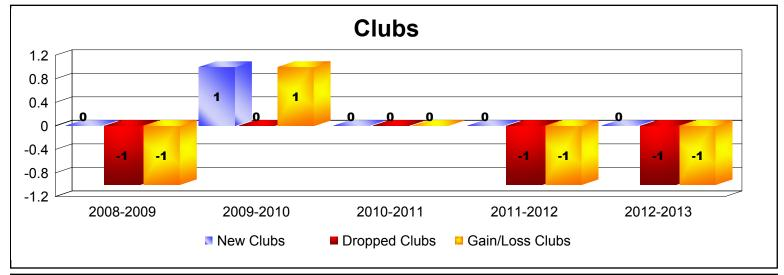
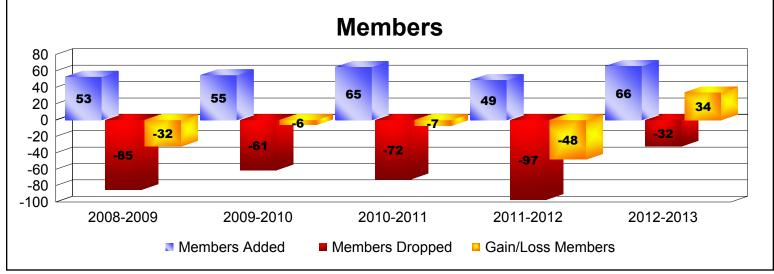
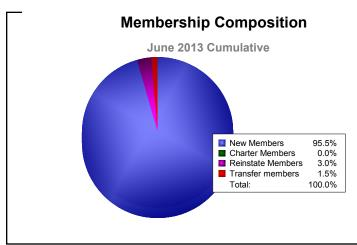
District J 2

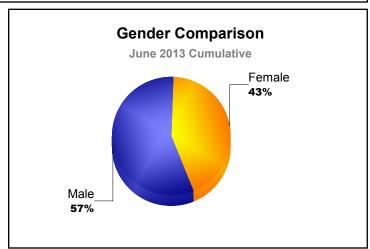
As of June 2013 Cumulative

Year	New Clubs	Dropped Clubs	Gain/ Loss Clubs	New Members	Charter Members	Reinstate Members	Transfer Members	Total Member Added	Total Members Dropped	Gain/ Loss Members
2008-2009	0	-1	-1	40	0	6	7	53	-85	-32
2009-2010	1	0	1	29	22	2	2	55	-61	-6
2010-2011	0	0	0	62	0	3	0	65	-72	-7
2011-2012	0	-1	-1	47	0	1	1	49	-97	-48
2012-2013	0	-1	-1	63	0	2	1	66	-32	34
Average	0	-1	0	48	4	3	2	58	-69	-12









MBR0065 Page 1 of 1 9/12/2013 11:21:44AM